#### WELCOME TO ADVISORY!

FEBRUARY 18, 2025



Getting to know each other in Advisory is very important for us as we continue this school year!

Today, you are going to create a Mandala as a way to express who you are and to stay connected with your peers and teacher.



What is a mandala?

A mandala is a piece of art comprised of geometric symbols and patterns.

Creating a mandala is an opportunity for you to express yourself while demonstrating your creative side!


### Here are some examples:

# ADVISORY FEBRUARY 18, 2025





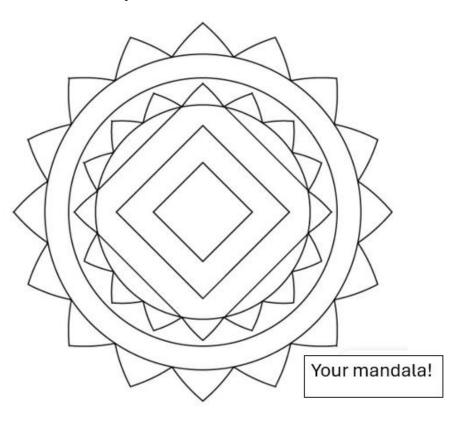








Each of you is going to receive a blank mandala like the one in this slide (teachers too)!

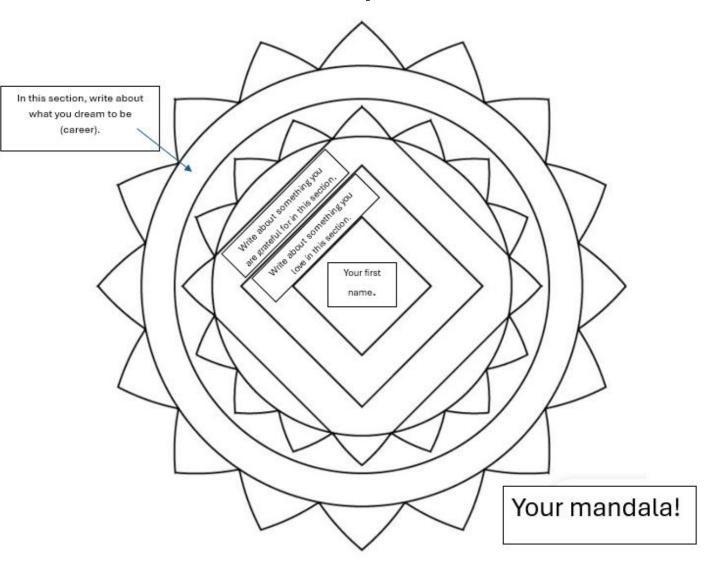




- There will be four things you need to include in your mandala:
- **1. Your first name in the middle box.**
- 2. Something you love in the box next to your name.
- 3. Something you are grateful for in the box next to what you love.
- 4. Your dream career in the outer circle.
- Then decorate the rest of the mandala in any way you feel comfortable.



### Here is a blank example.





### • Here is a completed example.





## This is a two-day project:

- Tuesday, February 18<sup>th</sup> work on mandala.
- Wednesday, February 19<sup>th</sup> cut out mandala, share with class, tape on the outside of your classroom door.
- Teachers need to do one too!

### LET'S GO BIG ROOS!

 ROO PRIDE IS JUSTIFIED –
Being proud of where we came from; proud of where we are;
and proud of where we are going!



**ROO PRIDE IS JUSTIFIED**